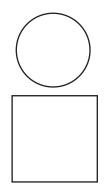
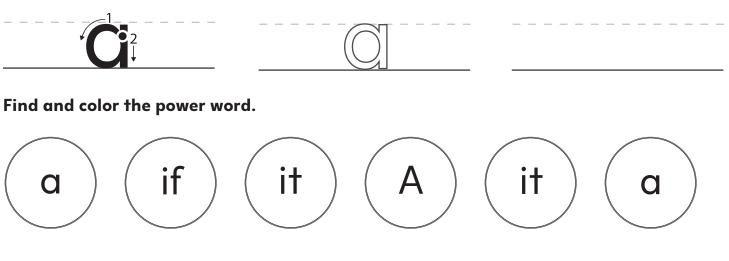
### Map the power word.

Color the dot to show the sound you hear in the word. Use red for vowels and blue for consonants.

Write the letter that spells the sound.



### Trace and write the power word. Then touch each word as you read it out loud.



Fill in the sentence using the power word.

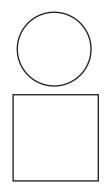
The cat sat on mat.

## dog ran to the park.

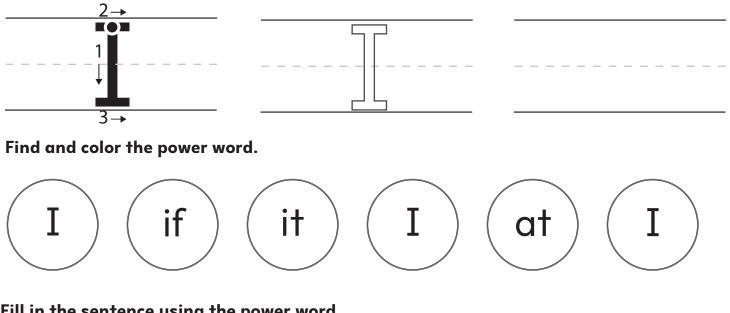
### Map the power word.

Color the dot to show the sound you hear in the word. Use red for vowels and blue for consonants.

Write the letter that spells the sound.



Trace and write the power word. Then touch each word as you read it out loud.



Fill in the sentence using the power word.

### see a cat.

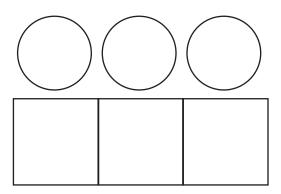
## The cat and sat on the bed.

and

## **Power Word Practice**

### Map the power word.

Color the dots to show the sounds you hear in the word. Use red for vowels and blue for consonants.



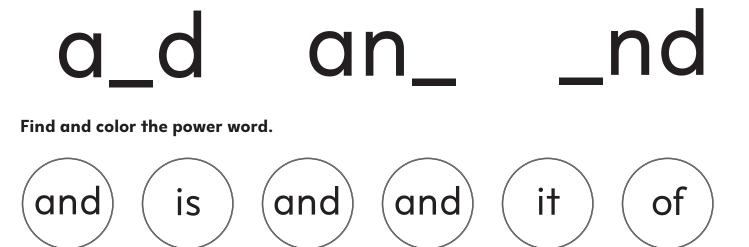
Write the letter or letters that spell each sound.

Trace and write the power word. Then touch each word as you read it out loud.





Fill in the power word with the missing letters.





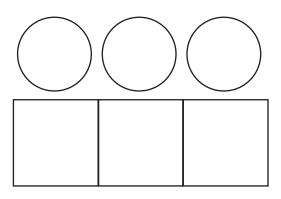
## was

## **Power Word Practice**

### Map the power word.

Color the dots to show the sounds you hear in the word. Use red for vowels and blue for consonants.





### Trace and write the power word. Then touch each word as you read it out loud.

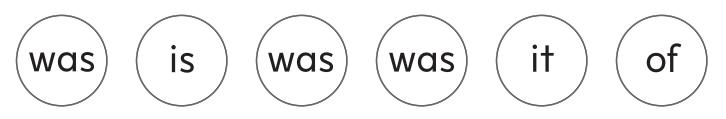




Fill in the power word with the missing letters.



Find and color the power word.

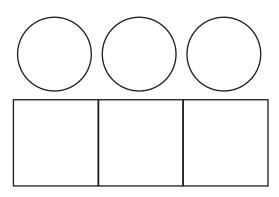




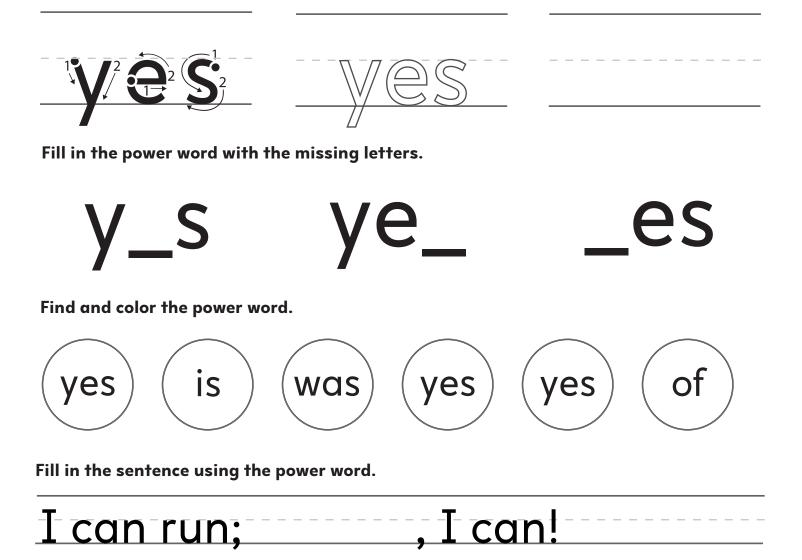


### Map the power word.

Color the dots to show the sounds you hear in the word. Use red for vowels and blue for consonants.



Write the letter or letters that spell each sound.

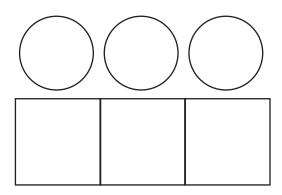


## his

## **Power Word Practice**

### Map the power word.

Color the dots to show the sounds you hear in the word. Use red for vowels and blue for consonants.

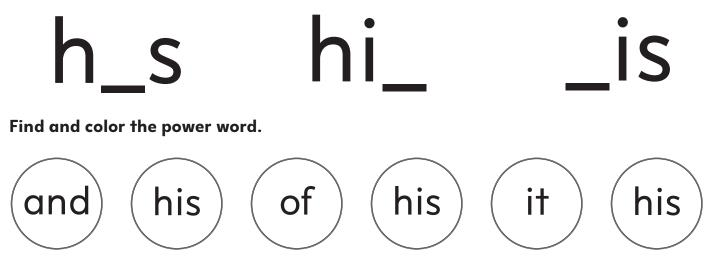


Write the letter or letters that spell each sound.

### Trace and write the power word. Then touch each word as you read it out loud.



Fill in the power word with the missing letters.





### are

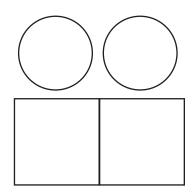
🔆 Waterford.org

## **Power Word Practice**

### Map the power word.

Color the dots to show the sounds you hear in the word. Use red for vowels and blue for consonants.

Write the letter or letters that spell each sound.

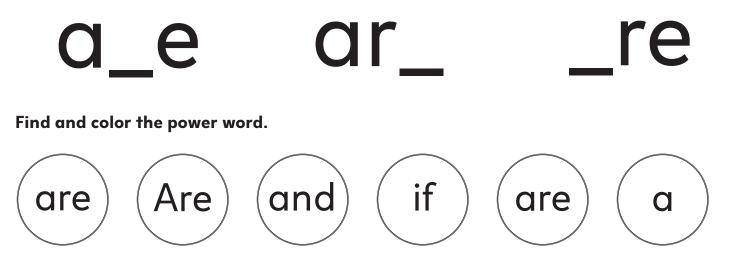


Trace and write the power word. Then touch each word as you read it out loud.





Fill in the power word with the missing letters.



Fill in the sentence using the power word.

The dog and cat sad.

## you

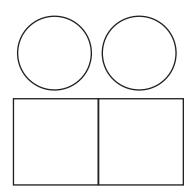
🔆 Waterford.org

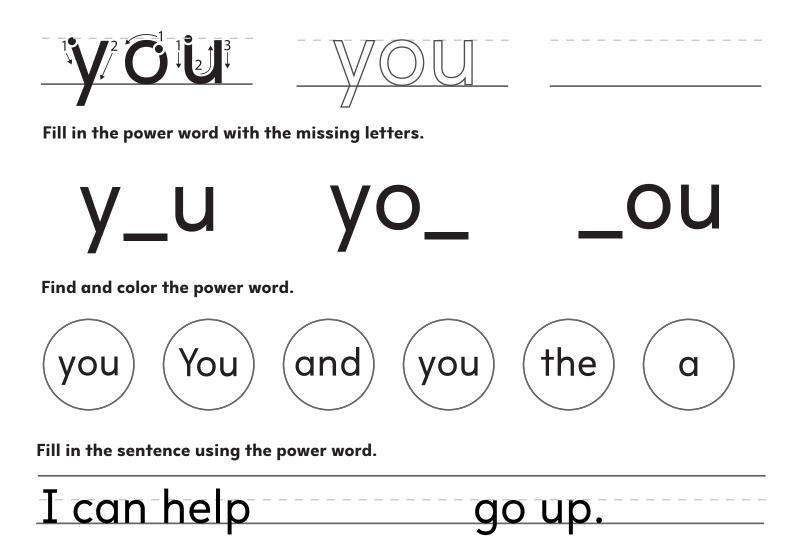
## **Power Word Practice**

### Map the power word.

Color the dots to show the sounds you hear in the word. Use red for vowels and blue for consonants.

Write the letter or letters that spell each sound.



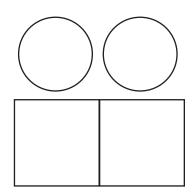


## **Power Word Practice**

### Map the power word.

Color the dots to show the sounds you hear in the word. Use red for vowels and blue for consonants.

Write the letter or letters that spell each sound.

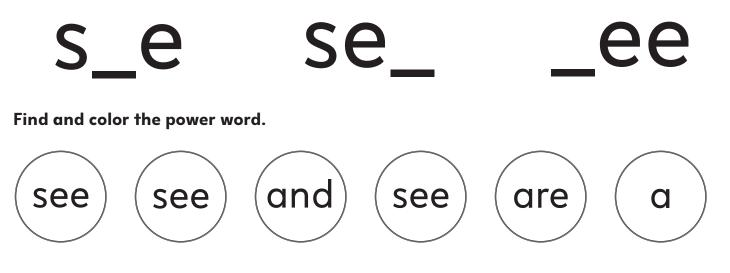


Trace and write the power word. Then touch each word as you read it out loud.





Fill in the power word with the missing letters.



Fill in the sentence using the power word.

The man can the fan.


## for

## **Power Word Practice**

### Map the power word.

Color the dots to show the sounds you hear in the word. Use red for vowels and blue for consonants.

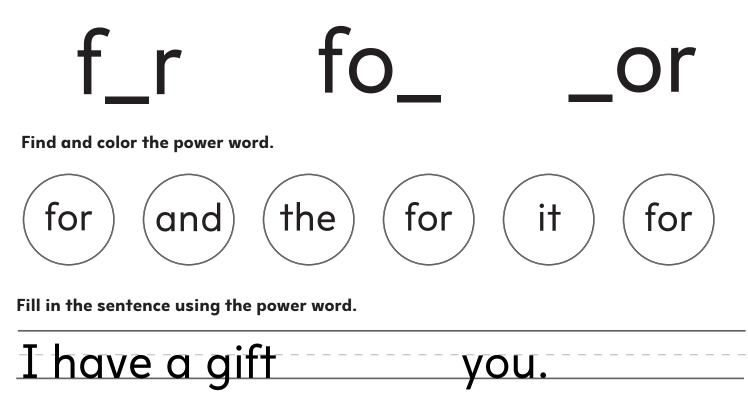
Write the letter or letters that spell each sound.



### Trace and write the power word. Then touch each word as you read it out loud.



Fill in the power word with the missing letters.




## the

## **Power Word Practice**

### Map the power word.

Color the dots to show the sounds you hear in the word. Use red for vowels and blue for consonants.

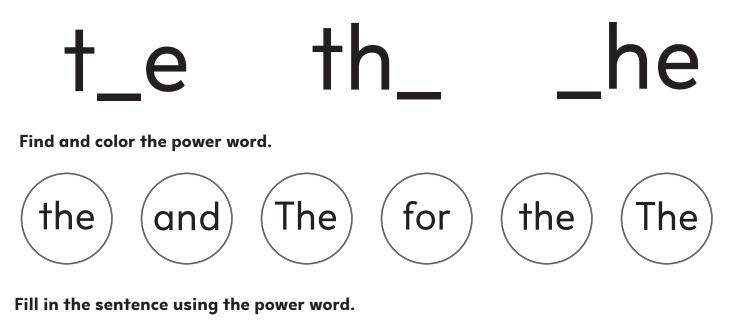
Write the letter or letters that spell each sound.



### Trace and write the power word. Then touch each word as you read it out loud.



Fill in the power word with the missing letters.



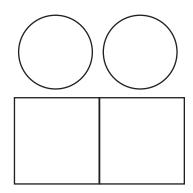
van?

an you see

### Map the power word.

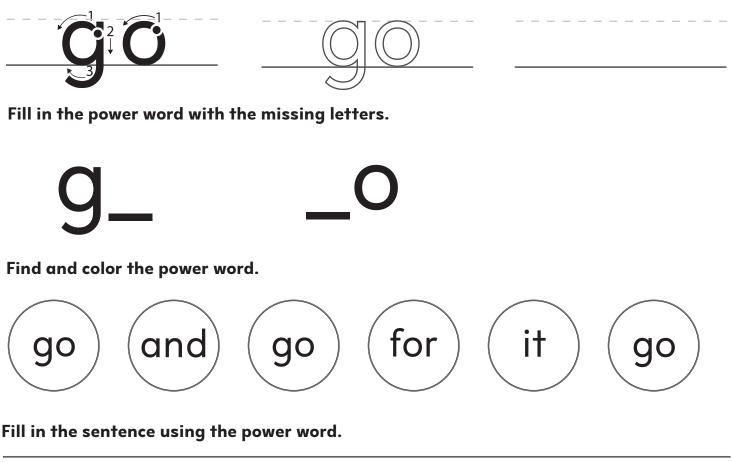
Color the dots to show the sounds you hear in the word. Use red for vowels and blue for consonants.

Write the letter or letters that spell each sound.



🔆 Waterford.org

### Trace and write the power word. Then touch each word as you read it out loud.



I need to see the cat.


he

## **Power Word Practice**

### Map the power word.

Color the dots to show the sounds you hear in the word. Use red for vowels and blue for consonants.

Write the letter or letters that spell each sound.

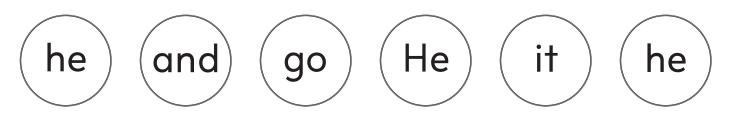


### Trace and write the power word. Then touch each word as you read it out loud.



Fill in the power word with the missing letters.

Find and color the power word.

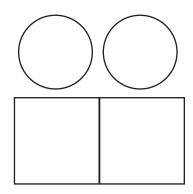




#### Map the power word.


Color the dots to show the sounds you hear in the word. Use red for vowels and blue for consonants.

Write the letter or letters that spell each sound.

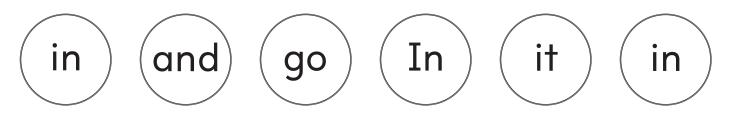


🔆 Waterford.org

### Trace and write the power word. Then touch each word as you read it out loud.



Find and color the power word.



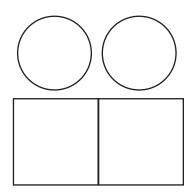


## **Power Word Practice**

### Map the power word.

Color the dots to show the sounds you hear in the word. Use red for vowels and blue for consonants.

Write the letter or letters that spell each sound.



### Trace and write the power word. Then touch each word as you read it out loud.



Fill in the power word with the missing letters.

Find and color the power word.




## **Power Word Practice**

### Map the power word.

Color the dots to show the sounds you hear in the word. Use red for vowels and blue for consonants.

Write the letter or letters that spell each sound.

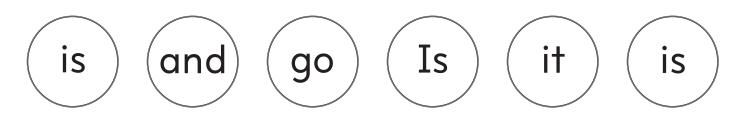


### Trace and write the power word. Then touch each word as you read it out loud.



Fill in the power word with the missing letters.

Find and color the power word.

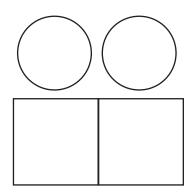


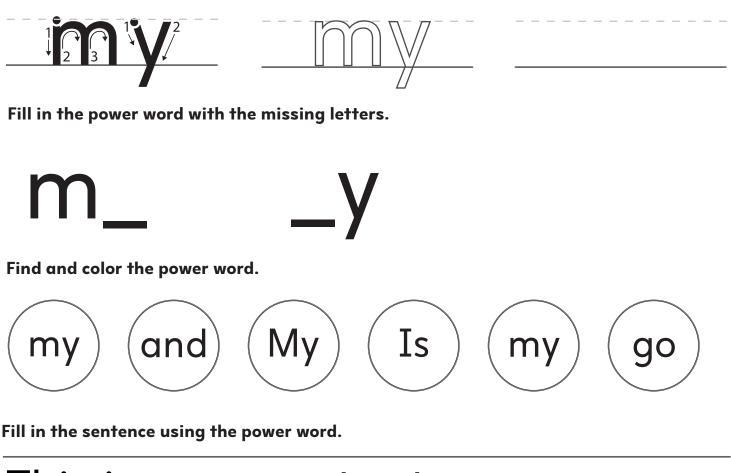


### Map the power word.

Color the dots to show the sounds you hear in the word. Use red for vowels and blue for consonants.

Write the letter or letters that spell each sound.








## **Power Word Practice**

### Map the power word.

Color the dots to show the sounds you hear in the word. Use red for vowels and blue for consonants.

Write the letter or letters that spell each sound.



Trace and write the power word. Then touch each word as you read it out loud.



Fill in the power word with the missing letters.

 O\_\_\_\_\_N

 Find and color the power word.

 On
 On

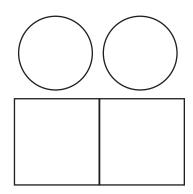
 Is
 My



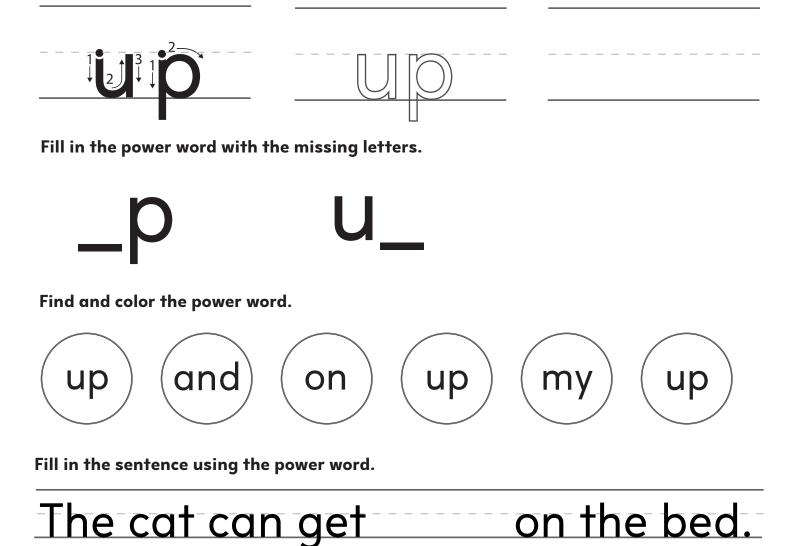
### Map the power word.

Color the dots to show the sounds you hear in the word. Use red for vowels and blue for consonants.

Write the letter or letters that spell each sound.



up



# this

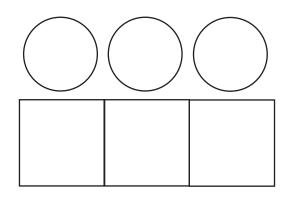
🔆 Waterford.org

## **Power Word Practice**

### Map the power word.

Color the dots to show the sounds you hear in the word. Use red for vowels and blue for consonants.

Write the letter or letters that spell each sound.



Trace and write the power word. Then touch each word as you read it out loud.





Fill in the power word with the missing letters.

\_his t\_is thi\_ th\_s

Find and color the power word.

